# AT A GLANCE | Japan

September 29, 2023

# **Conditions for a Virtuous Cycle**

Economist: Tetsuya Sano

The Bank of Japan (BOJ) and some its prominent economists support maintaining large-scale monetary easing until wages rise. In this regard, many readers may be uncomfortable with the idea of using wages— the indicator that lags behind the economy the most—as a guideline for the conduct of monetary policy, a policy that requires a considerable lead time to affect the economy. However, if we examine the conditions necessary for a sustained rise in prices, it must be said that in order for the price-increase mechanism to continue to circulate in Japan, wages remain the last remaining issue to be overcome, as the Bank of Japan points out. It should also be noted that it is not necessarily wage trends themselves that are important in determining whether the price-rise mechanism has started to rotate, and that there is a reasonable possibility that the BOJ will make policy decisions based on, for example, consumption trends.

# Income and Wages in the Japanese Economy

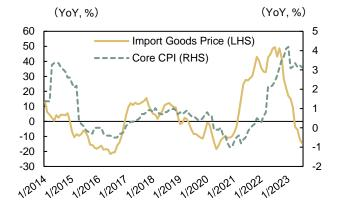
More than two years later, global inflation, which began in 2021, has yet to subside sufficiently. U.S. and European monetary authorities, which had initially insisted in 2021 that price increases were temporary, have since retracted that view in the face of persistent inflationary pressures and shifted to rapid monetary tightening. Looking back at Japan, however, the Bank of Japan has decided to make minor adjustments to its yield curve control (YCC) policy, but as a whole, the Bank of Japan is still maintaining its strong stance of monetary easing.

As it is now, the Bank of Japan's stance has contributed to the rapid depreciation of the yen, which has led to concerns about the reluctance to lower import prices, which have started to decline year over year (Figures 1, 2). It is ironic that the Bank of Japan's own actions are working to sustain import inflation, given that the central rationale for the temporary rise in prices is that "import inflation, the main cause of inflation, will eventually run its course."

150

Source: MIC

(Yen/USD)



#### Figure 1: Import Inflation and CPI

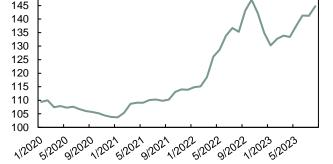


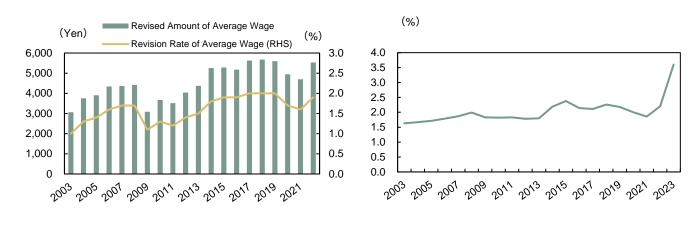
Figure 2: Exchange Rate

Source: BOJ

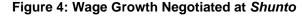


However, given that resource prices and the yen are not in a "blue" state (that is, import inflation does not rise indefinitely), the real issue, as the Bank of Japan points out, is whether higher prices due to costpushing will lead to higher wages. In this case, the bank's view is summarized as "Will inflation persist due to factors that are endogenous to the Japanese economy rather than exogenous factors?"

So why are wages the key to Japan's endogenous price-growth mechanism? It is because, in Japan, wage inadequacy has become the most persistent pathology that hinders the rotation of the so-called wage-price spiral, a cyclical mechanism of price increases. The reality of prices in Japan is that the long-standing rigidity of (nominal) wages (Figure 3 shows a steady increase, with most of the increase in the fixed amount [1.5%]) has led to consumers' deep-rooted "defensive" sense and a low tolerance for price increases, leading in turn to a zero-inflation equilibrium in which wages and prices are not matched.



#### Figure 3: Wage Revision Rate



Source: MHLW

Source: MHLW

# The Importance of Rising Wages in Japan's Price-Increase Mechanism

More crucially, it is important to examine whether wages rise enough to meet household inflation expectations. To consider why this is the case, we would like to revisit the mechanism of sustained price increases.

First, it is essential that the bargaining power of workers be reasonably strong in order to realize wage increases. Specifically, the strength of workers' bargaining power comes from (1) tight labor market conditions. However, no matter how tight the labor market becomes, companies will not raise wages sufficiently unless workers actively demand higher wages. The extent to which workers demand higher wages depends on (2) their inflation expectations.

As for companies, in order to accept workers' demands for higher wages, companies must have the resources to do so. Funding requires (3) an increase in labor share or price shifting to increase earnings. The choice depends on households' tolerance for price hikes and the competitive environment described below, but firms face real cost increases when wage increases exceed labor productivity growth, and thus are relatively more incentivized to pass these costs onto prices.

Even if the above steps are met and wages rise, there are still other conditions to be met if they are to lead to sustained price increases. Thus, consumers do not act in a defensive manner, that is, they do not act with excessive parsimony in the face of rising prices. In order to meet this condition, it is important that wages rise at least as much as the inflation rate expected by households, as mentioned above.



#### Figure 5: Price-Increase Mechanism and Specific Indicators

	Price-Rise Mechanism	Specific Indicator
1	Bargaining power of workers	Labor supply and demand (employment manpower assessment DI, job offer ratio, etc.)
2	Demand for higher wages for workers	Personal inflation expectations
3	Financing of wage increases by companies	Labor share, price transfer, and corporate earnings
4	Consumer acceptance of price increases	Difference between the expected inflation rate and the wage increase rate

Source: SMBC

There may be some question as to why wages are expected to rise in Japan, while in Europe and the United States wage increases are viewed with more apprehension. However, the answer to this question is also simple based on the above mechanism. That is, the wariness of wage increases can vary depending on whether there is a risk that the anchor of the inflation rate expected by workers is off, whether workers have the power to raise wages based on the expected inflation rate that is off the anchor, and whether workers accept the resulting increase in prices.

# **Review of the Sustained Price-Increase Mechanism in Japan**

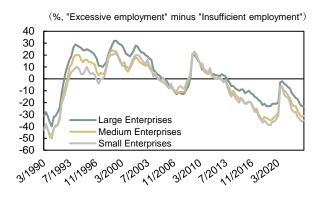
Looking at historical developments in Japan, it has been difficult to say that the conditions necessary for a sustained increase in prices have been met (Figures 6, 7, 8, 9).

If we examine labor supply and demand, we note that the labor market had generally remained overstaffed until the first half of the 2010s, except just before the Lehman Brothers shock. Moreover, the expectation of falling prices among consumers (workers) has persisted and been maintained by a certain percentage of the population even after the Bank of Japan set an inflation target of 2%. Against this backdrop, the labor share has remained flat as a result of weak bargaining power among workers and modest demands for higher wages in favor of job protection. In addition, firms' ability to pass costs onto prices and expectations for passing costs onto prices remain weak, and consumers' strong sense of wishing to maintain their daily lives persisted, so their attitude of not allowing price increases was consistently strong. In short, all the conditions necessary to expect cyclical increases in wages and prices have not been met in Japan, and in fact, there have been no sustained price increases.



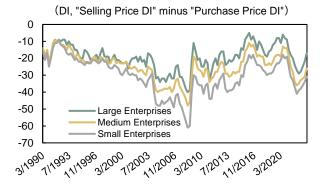
### Figure 6: Employment Status DI



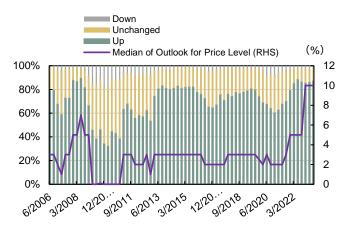


Source: BOJ

#### Figure 8: Price Passing Power of Firms

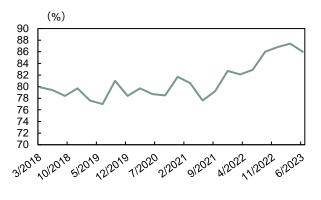


Source: BOJ



Source: BOJ

Figure 9: Awareness of Life Defense\*



\*Perception of inflation: "If anything, it's a problem."

Source: BOJ

# How Is the Price-Growth Mechanism Changing?

But as we all know, Japan's frozen price-raising mechanism is finally showing signs of thawing. The initial heat source of thawing was import inflation, which directly worsened consumers' economic welfare, but that heat source is gradually loosening the frozen price-raising mechanism. In other words, there is a possibility that external heat may begin to re-rotate the sustained price-increase mechanism through wage increases.

Among the conditions already seen, consumer inflation expectations are rising on the back of real price increases. In addition, the level of wage increases, which are still insufficient but have not been seen in decades, is also increasing. Thus, the labor share has risen in recent years, forcing companies to consider price shifting more seriously than before in order to raise wages.

"There is a forward-looking pricing movement in which sales prices are raised in advance in anticipation of future increases in wage costs, etc.," Bank of Japan Governor Kazuo Ueda said in a speech this week, acknowledging signs of a change in firms' pricing behavior.<sup>1</sup> In addition, several members of the BOJ's

<sup>1</sup> In his speech, Governor Ueda described the virtuous cycle of rising wages and prices under economic improvement as a "second force", and said the main scenario is to move from the "first force" to the "second force", a price-shifting movement of import inflation.



Policy Board have been commenting on the emergence of a virtuous cycle. For example, Naoki Tamura said at a meeting of the Financial and Economic Council at the end of August, "As shown in the results of the spring labor-management negotiations, there has been a change in the wage-setting behavior of companies, and a virtuous cycle of wages and prices is being observed, with wage increases and the shift of these wage increases to selling prices, as well as improvements in consumer sentiment due to wage increases." The Bank of Japan, too, has begun to make announcements with an eye on the fact that the price-increase mechanism is starting to move. This is because it has certain expectations about the probability of sustaining a virtuous cycle.

At present, however, the scale of wage increases has not kept pace with the pace of price increases, and consumers appear to be becoming more defensive in their behavior. In order for the sustained cycle of price increases to rotate in the future, it will be important to (1) broaden the scope of wage increases, (2) increase the amount of wage increases, and (3) stabilize workers' inflation expectations and reduce their defensive attitudes (i.e., raise the level of tolerance for price increases).

# We Don't Necessarily Have to Look at Actual Wages to Predict Wage Trends

It is also important to note that in order to confirm these probabilities, we do not necessarily have to wait until we can ascertain the trend of wage increases, for instance with the results of next year's spring wage negotiations. BOJ Governor Ueda himself stated this at a recent press conference.

As we have already seen in this report, the cycle of wage increases is based on a combination of factors, and the final figure, which is a combination of the factors listed in Figure 5, is the rate of increase in nominal wages that appears as a result of the spring wage negotiations. In addition, there is no logical necessity to attach special importance to the results of the spring wage sessions, considering that the proportion of non-regular employment is still extremely high in Japan, the proportion of workers covered by these negotiations is low, and the impact of the tight labor market is thought to be greater in non-regular employment, which serves as a control valve for employment.

Given the recent improvement in labor-market conditions, the rise in consumer price sentiment, and the increase in attempts to pass costs onto prices as the labor share rises, the level of household acceptance of price increases will be particularly important in looking at the future price-growth cycle. This can be indirectly seen not only from surveys but also from trends in real consumption.

While imports, exports, and business fixed investment are also important in monitoring economic trends, in the context of the BOJ's inflation target, we should pay particular attention to developments in consumer spending in order to confirm the continuation of endogenous price increases. Since the BOJ has been releasing information emphasizing wages, it seems as if confirmation of wage increases is a necessary condition. However, in the speech given by Governor Ueda this week, consumption trends were mentioned as a key point for the future, suggesting that the BOJ is paying attention to whether a virtuous cycle between wages and consumption will emerge among the mechanisms for price increases. If this is the case, there is a possibility that the BOJ will surprise us by revising its policy without waiting for the confirmation of wage increases once the data on a firm (real) consumption movement is released.



# Economic Outlook: 2023-2024 Forecast

#### Figure 1: Forecasts for Economic Growth, Inflation, and Unemployment Rates

		2022		2023				2024				2021	2022	2023	2024	
		Q2	Q3	Q4	Q1	Q2	Q3	Q4	Q1	Q2	Q3	Q4	2021	2022	2023	2024
	Real GDP	-0.6	2.7	2.6	2.2	2.1	2.5	1.2	0.6	1.0	1.2	1.7	5.9	2.1	2.1	1.2
US	Inflation	5.2	5.2	5.1	4.8	4.6	4.0	3.6	3.0	2.7	2.6	2.5	3.3	5.0	4.2	2.7
	Unemployment	3.6	3.6	3.6	3.5	3.6	3.7	3.9	4.2	4.4	4.4	4.5	5.4	3.7	3.7	4.4
Euro	Real GDP	0.8	0.3	-0.1	0.1	0.1	0.0	0.1	0.2	0.3	0.3	0.4	5.6	3.4	0.5	0.8
Area	Inflation	8.0	9.3	10.0	8.0	6.2	5.1	3.2	3.3	3.2	3.0	2.8	2.6	8.4	5.6	3.1
<i>7</i> 100	Unemployment	6.7	6.7	6.7	6.6	6.4	6.5	6.6	6.7	6.8	6.8	6.8	7.7	6.7	6.5	6.8
	Real GDP	5.3	-1.2	0.2	3.2	4.8	0.9	0.8	0.9	0.9	1.1	1.1	2.2	1.0	1.5	1.0
Japan	Inflation	2.1	2.7	3.8	3.5	3.2	2.9	2.5	2.9	2.8	2.5	2.1	-0.2	2.3	3.0	2.6
	Unemployment	2.6	2.5	2.5	2.6	2.5	2.4	2.4	2.3	2.3	2.3	2.3	2.8	2.6	2.4	2.3
China	Real GDP	0.4	3.9	2.9	4.5	6.3	4.4	4.8	3.7	4.1	4.6	5.0	8.4	3.0	5.0	4.4
	Inflation	2.2	2.8	1.8	1.3	0.2	0.0	0.6	1.1	1.5	1.8	2.0	0.8	1.7	0.5	1.6
	Unemployment	5.8	5.4	5.6	5.5	5.2	5.3	5.2	5.1	5.0	5.0	5.0	5.1	5.1	5.3	5.0

Real GDP growth is in QoQ annualized for U.S. and Japan, QoQ for euro area and YoY for China and India. Inflation rate is in YoY%. Inflation rate is YoY, % of core index (ex. fresh food) for Japan, YoY % of PCE deflator for U.S., and total YoY% for the rest.

Figure	2:	Forecast	for	Rates
--------	----	----------	-----	-------

Interest rate		2022		20	23			20	24	2022	2023	2024	
		Q4	Q1	Q2	Q3	Q4	Q1	Q2	Q3	Q4	2022	2023	2024
	Policy rate	4.25	4.75	5.00	5.25	5.25	5.25	5.00	5.00	4.75	4.25	5.25	4.75
US		4.50	5.00	~ 5.25			~ 5.50	~ 5.25	~ 5.25	~ 5.00	~ 4.50	~ 5.50	~ 5.00
	2yr	4.43	4.03	4.90	5.00	5.00	5.00	4.75	4.75	4.75	4.43	5.00	4.75
	10yr	3.87	3.47	3.84	4.50	4.20	4.00	3.90	4.00	4.00	3.87	4.20	4.00
	Policy rate	2.50	3.50	4.00	4.50	4.50	4.50	4.50	4.25	4.00	2.50	4.50	4.00
Germany	Deposit rate	2.00	3.00	3.50	4.00	4.00	4.00	4.00	3.75	3.50	2.00	4.00	3.50
Germany	2yr	2.50	2.68	3.20	3.20	3.00	2.80	2.60	2.40	2.30	2.50	3.00	2.30
	10yr	2.20	2.29	2.39	2.80	2.50	2.30	2.20	2.10	2.10	2.20	2.50	2.10
	Policy rate	-0.10	-0.10	-0.10	-0.10	-0.10	-0.10	0.10	0.10	0.10	-0.10	-0.10	0.10
Japan	2yr	0.04	-0.06	-0.07	0.06	0.15	0.20	0.30	0.30	0.30	0.04	0.15	0.30
	10yr	0.42	0.35	0.40	0.77	0.75	0.80	0.90	0.90	0.90	0.42	0.75	0.90
	Policy rate	2.75	2.75	2.65	2.50	2.40	2.40	2.40	2.40	2.40	2.75	2.40	2.40
China	2yr	2.39	2.41	2.11	2.20	2.10	2.18	2.25	2.35	2.45	2.39	2.10	2.45
	10yr	2.83	2.85	2.64	2.60	2.55	2.60	2.65	2.70	2.75	2.83	2.55	2.75

# Figure 3: Forecast for FX and Oil Price

	2022		20	23			20	24	2022	2023	2024		
		Q4	Q1	Q2	Q3	Q4	Q1	Q2	Q3	Q4	2022	2023	2024
	Denge	130.58	127.23	130.64	137.25	133.00	131.00	126.00	128.00	128.00	113.47	127.23	126.00
USD/JPY	Range				~ 149.71	~ 147.00	~ 145.00	~ 140.00	~ 142.00	~ 142.00		~ 149.71	
	End of quarter	131.12	132.86	144.31	149.00	140.00	138.00	133.00	135.00	135.00	131.12	140.00	135.00
	Range	0.9633	1.0806	1.0635	1.0488	1.0200	1.0100	1.0000	1.0100	1.0100	0.9536	1.0200	1.0000
EUR/USD		- 1.0735	1.1033		~ 1.1276		1.1100		1.1100	1.1100			1.1100
	End of quarter	1.0705	1.0839	1.0909	1.0550	1.0600	1.0500	1.0500	1.0600	1.0600	1.0705	1.0600	1.0600
	Range	138.81	124.40	142.55	151.42	144.00	138.00	133.00	136.00	136.00	124.40	137.39	133.00
EUR/JPY		~ 148.40	~ 145.67	~ 158.00	~ 159.76	~ 158.00	~ 152.00	~ 147.00	~ 150.00	~ 150.00	~ 150.00	~ 159.76	~ 152.00
	End of quarter	140.41	144.01	157.43	157.20	148.40	144.90	139.65	143.10	143.10	140.41	148.40	143.10
Crude Oil Prices (WTI)		82.64	75.99	73.67	82.23	82.00	82.00	76.00	77.00	78.00	98.74	78.47	78.25

 $\ensuremath{\ll}$  Crude oil prices are averages for each period. Source: SMBC.



#### Disclaimers

This document is provided by SMBC Group (including, collectively or individually, Sumitomo Mitsui Banking Corporation, SMBC Nikko Securities America, Inc., and their affiliates, as applicable) for informational purposes only. This document was prepared by SMBC Group's economist(s). The views statements, assumptions and forecasts expressed herein are those of the author(s) and do not reflect the judgment of any other person or of SMBC Group. It does not constitute an offer, or solicitation of the sale or purchase, of securities or other investments. The information contained herein is obtained or derived from sources believed to be reliable, but SMBC Group and the author(s) make no representations as to its accuracy or completeness. In some cases, such information may be incomplete or summarized. This document has been prepared based on assumptions and parameters determined by the economist(s) in good faith. The assumptions and parameters used are not the only ones that could have been selected, and therefore no guarantee is given as to the accuracy, completeness, or reasonableness of any such quotations, disclosures, or analyses. Past performance is not a reliable indicator of any future results.

This document has been prepared for and is directed at institutional investors and other market professionals, and is not intended for use by retail customers. It does not take into account any specific investment objective, financial situation, or particular need of any recipient. The information contained herein should, for whatever purpose, be used solely at the discretion and responsibility of the recipient. SMBC Group does not accept any liability or responsibility for any results in connection with the use of such information. Recipients are responsible for making final investment decisions and should do so at their own discretion after conducting a careful examination of all documentation delivered prior to execution, explanatory documents pertaining to listed securities, prospectuses, and other relevant documents, and their own independent analysis and assessment of the merits of any transaction. The financial instruments discussed may be speculative and may involve risks to principal and interest.

#### **Conflicts of Interest Disclosures**

The views statements, assumptions and forecasts expressed herein may differ from those expressed in globally branded research produced by SMBC Group. The trading desks of SMBC Group trade or may trade as principal in the financial instruments that are the subject of this material, and the author(s) of this document may have consulted with the trading desks while preparing this document. The proprietary interests of SMBC Group may conflict with those of the recipient. SMBC Group may seek to do business with the companies mentioned in this material and the trading desks may have accumulated, be in the process of accumulating, or accumulate long or short positions in the financial instruments mentioned and may have acquired them at prices no longer available. The trading desks may also have or take positions inconsistent with the views expressed in this document or may have already traded on those views.

This material is not a research report, and neither this material nor its author(s) is subject to policies and procedures that apply to the globally branded research reports and research analysts of SMBC Group or to legal requirements designed to promote the independence of investment research. It is not subject to any prohibition on dealing ahead of the dissemination of investment research. This means that on the date of this document, SMBC Group, and its directors, representatives, or employees, may have a long or short position in any of the instruments mentioned in this document and may make a market or trade in instruments economically related to the securities, derivatives or other underlying assets mentioned herein, in each case either as principal or as agent.

No part of the author(s) compensation was, is, or will be, directly or indirectly related to the specific recommendations or views expressed herein. The personal views of authors may differ from one another.

Distribution, possession or delivery of this document in, to or from certain jurisdictions may be restricted or prohibited by law. Recipients of this document are required to inform themselves of and comply with all such restrictions or prohibitions.

© 2023 SMBC Group. All rights reserved.